



# Episode Guide Music



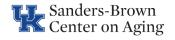


#### FOR MORE INFORMATION ABOUT HEALTHY BRAIN AGING AND CLINICAL TRIAL RESEARCH CALL:

# SANDERS-BROWN CENTER ON AGING 2199 HARRODSBURG ROAD LEXINGTON, KY 40504 859-323-5550

MEDICINE.UKY.EDU/CENTERS/SBCOA





# **Program Description:**

#### **Brain Boost**

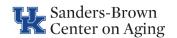
Activities When Living with Early to Moderate Dementia

#### **Brain Health 101**

Activities When Living with Early to Moderate Dementia

#### **Table of Contents:**


Cardio Ball Drumming  Crafting: Homemade Musical  Instruments (Brain Health 101)  Sing-a-long	4	
	5	
	10	







# **Cardio Ball Drumming**



# **Supplies Needed**

Drumsticks, wooden spoons, or rulers Yoga Ball or pillow

#### **Modifications**

If you don't have a ball and drumsticks, use a pillow and a wooden spoon or ruler. You could also clap your hands to the beat of the music. If mobility or balance is difficult, you could remain seated while drumming. You could sing along. You could observe and be an advisor. If cardio drumming is not something you are enjoying, take a walk instead or participate in another form of exercise you do like!

# **Crafting: Homemade Musical Instruments**





#### **Drum**

# **Supplies Needed:**

**Plastic Bucket** 

Utensil, such as a wooden spoon

#### **Instructions:**

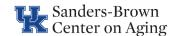
Turn the bucket over and tap it with the utensil.

# Shaker 1

# **Supplies Needed:**

Jar with Lid

Seeds or dried beans



#### Instructions:

Remove lid from jar.

Pour seeds or beans into the jar.

Screw lid onto the jar.

Shake.

#### Shaker 2

# **Supplies Needed:**

2 Plastic Cups

Beans, Seeds, Paper Clips, or Popcorn Kernels

Tape, several pieces already pulled off the tape dispenser ready to use.



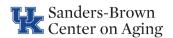
#### Instructions:

Set two cups next to each other on the table.

Pour beans, seeds, paper clips, or popcorn kernels into one of the cups.

Place the other cup upside down on top of the cup that is holding the seeds.

Tape the cups together so they are sealed well.



#### Rockin' Robin

He rocks in the treetops all day long

Hoppin' and a boppin' and singing his song

All the little birdies on Jaybird Street

Love to hear the robin go "tweet tweet."

Rockin' robin, tweet, tweet, tweet

Rockin' robin, tweet, tweedle-lee-dee

Blow rockin' robin, 'cause we're really gonna rock tonight Tweet, tweet, tweedle-lee-dee

Every little swallow, every chickadee

Every little bird in the tall oak tree

Wise old owl, big black crow

Flopping their wings saying "go bird go"

Rockin' robin, tweet tweet

Rockin' robin, tweet, tweedle-lee-dee

Well, go, rockin' robin, cause you're really gonna rock tonight.

Pretty little raven at the bird bandstand

Taught him how to do the boppin', it was grand

We started going steady and bless my soul

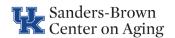
He out-bopped the buzzard and the oriole

He rocks in the treetops all day long

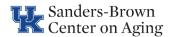
Hoppin' and a-boppin' and a-singing his song

All the little birds on Jaybird Street

Love to hear the robin go tweet tweet tweet



Rockin' robin, tweet, tweet, tweet
Rockin' robin, tweet, tweedle-lee-dee
Well, go rockin' robin, cause you're really gonna rock tonight.
Well, go rockin' robin, cause you're really gonna rock tonight.



#### **Modifications**

There are several ways to modify making homemade instruments. You can make this activity




intergenerational by making these instruments **with** a young family member or neighbor. Making the instruments **for** a child can also be a creative way of doing something kind for someone else.

If dexterity or fine motor skills are a concern in making these instruments, your loved one can cheer you on and observe as you create these instruments. Or, he or she may have success in helping with a particular step such as filling the cup with beans. Genuinely saying something like, "We're a good team! I couldn't do this without you" is a way to make the person feel valued and included while creating together.

Another way to modify this activity is to alter how you are going to appreciate music in the moment. Maybe you could reminisce about how music has been important to you throughout your life, who you saw at your first concert, or how you loved to play the trumpet in the school band.

You could also attend a concert in your community or online.



# Sing-a-Long







# I Got Rhythm

I got rhythm

I got music

I got my man

Who could ask for anything more?

I got daisies

In green pastures

I got my man

Who could ask for anything more?


Old man, trouble, I don't mind him

You won't find him round my door

I got starlight

I got sweet dreams

I got my man

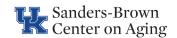


Who could ask for anything more? Who could ask for anything more?

#### Do Rei Me

Let's start at the very beginning A very good place to start When you read you begin with A-be-see When you sing you begin with do-re-mi Do-re-mi, do-re-mi The first three notes just happen to be Do-re-mi, do-re-mi Do-re-mi-fa-so-la-ti Doe, a deer, a female deer Ray, a drop of golden sun Me, a name I call myself Far, a long, long way to run Sew, a needle pulling thread La, a note to follow Sew Tea, a drink with jam and bread That will bring us back to Do

Doe, a deer, a female deer Ray, a drop of golden sun Me, a name I call myself



Far, a long, long way to run
Sew, a needle pulling thread
La, a note to follow Sew
Tea, a drink with jam and bread
That will bring us back to Do

